ROLL-UP 85 X 200 CM

- Design your roll-up in the size **85 x 200 cm**.
- Please note that images must have a minimum resolution of **100ppi at 100%**.
- REMEMBER to convert images and graphics to **CMYK**.
- REMEMBER to pull the graphics **5 mm** beyond the crop.
- REMEMBER to **convert all fonts to curves**.
- When the roll-up is approved, extend the format by 10 cm. So that the document is now **85 x 210 cm**. Remember to also extend the design by 10 cm.

  The extra 10 cm is used to wrap around the roll at the bottom of the roll-up and is therefore not visible on the finished roll-up, but by extending the design you can avoid a white border at the bottom of the roll-up.

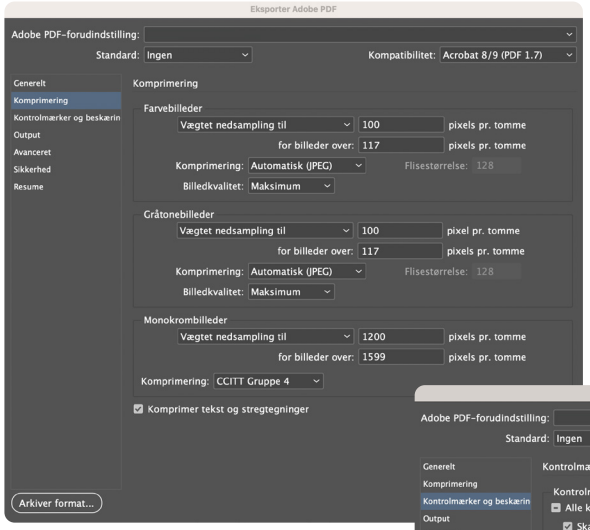

- Export in **minimum 100ppi** - If the placed images are in higher ppi (e.g. 150 or 200), you can export in the same ppi.

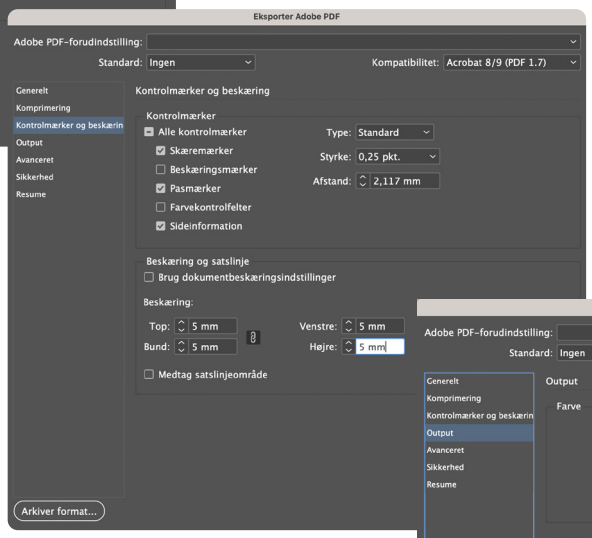

- Set **cut marks** and **5 mm bleed**.

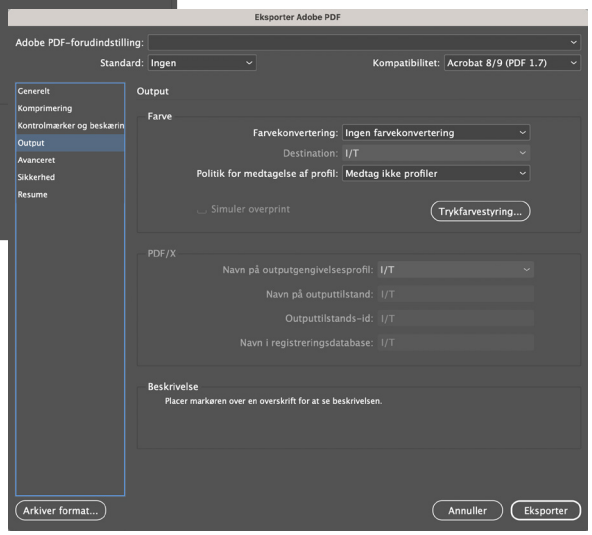

- Select **"No color conversion"**.
- Select **"Do not include profiles"**.